CONTENTS



This section includes activities you and your child can have fun doing together at home to practice matching, sorting, and graphing.


Blank Practice Graphs pages 6–7

Use these graphs to practice graphing and counting small sets of items.

The fun activities on pages 8–63 will help your child improve at...

Matching pages 8–25





And Many Other Academic Foundational Skills!

See page 64 for a colorful award your child will love to receive for a job well done.



FIND THE MATCH



Talk about what is the **same** and what is **different** in each group. Circle the two items in each group that are the **same**.

































3

SOFT OR HARD?


Name each item. Circle the items that are **soft**. Cross out the items that are **hard**.



LARGEST AND SMALLEST

Compare the critters in each box. Circle the one that is the **largest**. Cross out the one that is the **smallest**.










HATCHED OR BORN ALIVE?

Some animals hatch from eggs. Other animals are born alive. Circle the farm animals that **hatch** from eggs.



Fill in the graph to show how many animals **hatch** from eggs and how many are **born alive**. Mark an **X** for each animal.

Hatch					
Born Alive					
	I	2	3	4	5